Reaching a Net Zero Economy

German Pathways and Methodology

Dr. David Jacobs (IET) on behalf of GIZ
Vietnamese-German Energy Partnership
30 November 2022





jacobs@iet-consulting.com www.iet-consulting.com @IET_GmbH



Dr. David Jacobs

IET – International Energy Transition

GmbH

Dr. David Jacobs

- Founder and director of IET
- Focus on sustainable energy policy and market design
- 18+ years experience in renewable energy policies
- Advise for BMWK on energy transition topics
- Advise for energy transition in Vietnam (MOIT, EREA, CEC, NA, etc.).

Agenda

1. Global Climate Protection Framework and Net Zero Targets


2. The German Methodology for Establishing a Net Zero Plan





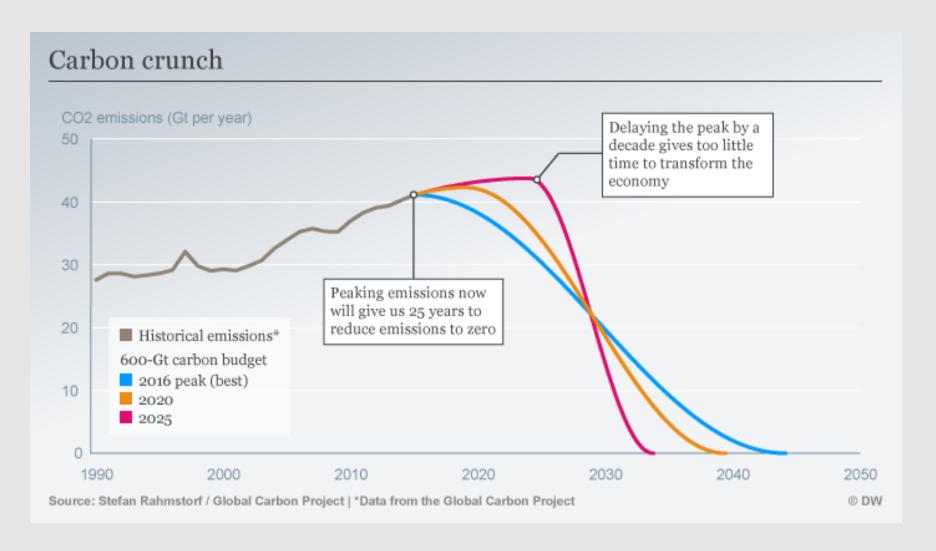
The objectives of the Paris Agreement

"...to limit the rise in the global average temperature to well below 2 degrees Celsius (°C), and ideally 1.5°C, by the end of the present century, compared to pre-industrial levels."





The sooner we ACT, the easier it will be



The Meaning of Net Zero

All sub-sectors of the energy sector need to move to low or zero carbon fuels and technologies, including heating and cooling, transport, and the electricity sector





Net zero means that countries will cut greenhouse gas emissions to as close to zero as possible, with any remaining emissions re-absorbed from the atmosphere by so-called carbon sinks (e.g., oceans and forests) (IPCC 2021, Fankhauser et al. 2021).



The Meaning of Net Zero

Net zero targets versus full decarbonization

Net zero GHG emissions

- Overall balance of greenhouse gas emissions (GHG) produced, and emissions taken out of the atmosphere (e.g., via carbon sinks such as forests).
- In other words, a certain number of emissions are still feasible if they are offset with either carbon sinks or with carbon sequestration.

Full decarbonization

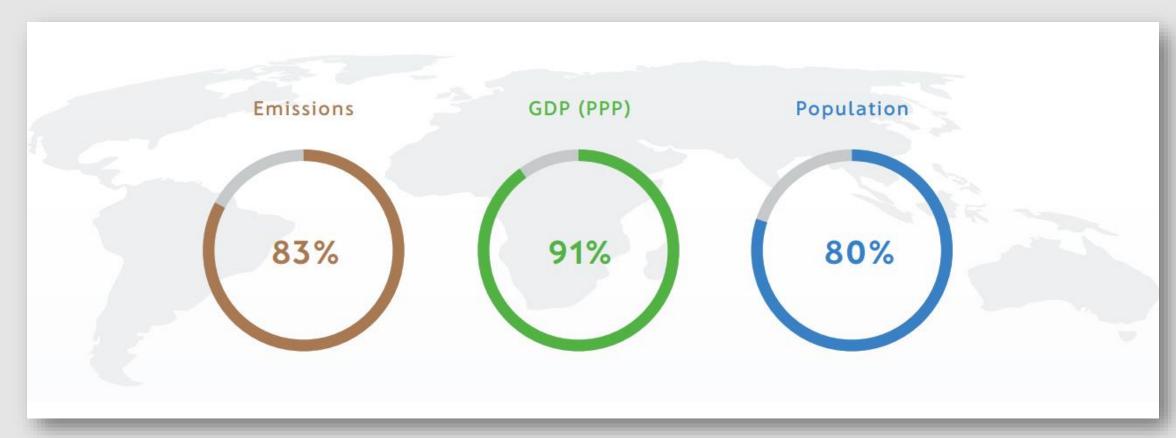
- This concept refers to the process of reducing the CO2 emissions, with the end goal of achieving a fully decarbonized economy.
- No more CO2 would be emitted into the atmosphere due to the burning of fossil fuels (i.e., no need to balance remaining emissions with carbon sinks such as forests).
- Many climate scientists argue that in the longterm (e.g., post-2050), negative emission will be required. In order to extract carbon from the atmosphere, full decarbonization might become necessary.



Net Zero Tracker

https://zerotracker.net/

As of 2022, a total of 136 countries have already committed to reach net-zero goals by mid-century



Source: https://ca1-nzt.edcdn.com/Net-Zero-Tracker/Net-Zero-Stocktake-Report-2022.pdf?v=1655074300

International Background:

The Role of Energy

Net zero emissions in the global energy sector by 2050



Coal demand will need to reduce by 90%



Gas demand will have to reduce by 50%



Oil demand will have to reduce by 75%

"No need for **NEW** oil, gas or coal exploration investments"





Carbon Border
Adjustment
Mechanism (CBAM)
and Risks for Carbon
Intensive Economies

Several countries, including the EU as a whole, are currently considering introducing carbon border adjustments. Countries with high-carbon economies would be at a strategic disadvantage in global trade.

The carbon intensity of each economy will determine to what extent its products will be subject to import duties, and how competitive the each national economy will be in terms of global trade!

2. The German Methodology for Establishing a Net Zero Plan



Methodology

STEP 1



Determine economy-wide emission reduction targets (2030, 2040, 2045) in line with a net zero pathway

STEP 2



Determine sectoral emission reduction targets (for the energy sector and all other sectors), including annual emission reduction targets

STEP 3



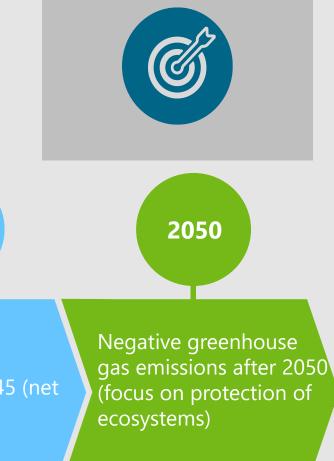
Determine policies and measures in the electricity, heating and transport sector that will enable target achievement

STEP 4

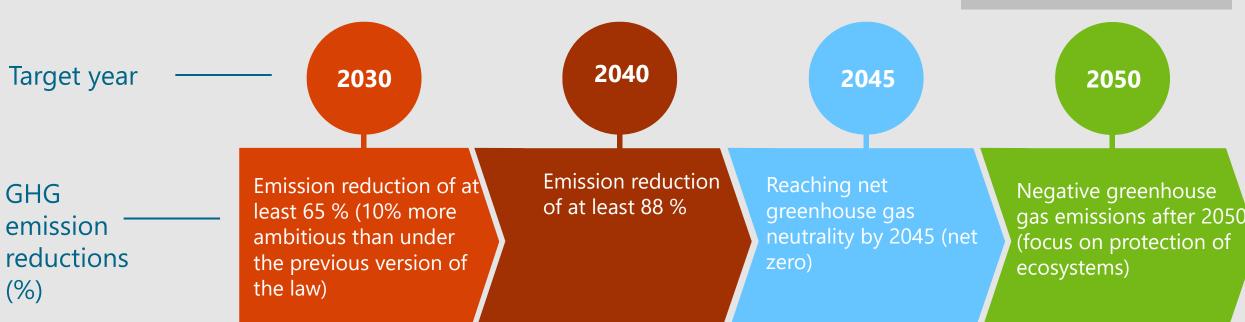


Establish regular monitoring of targets and measures; implement additional measures of targets are not achieved

Case Study Germany – Overall Targets



STEP 1



Source: IET based on German Climate Protection Law

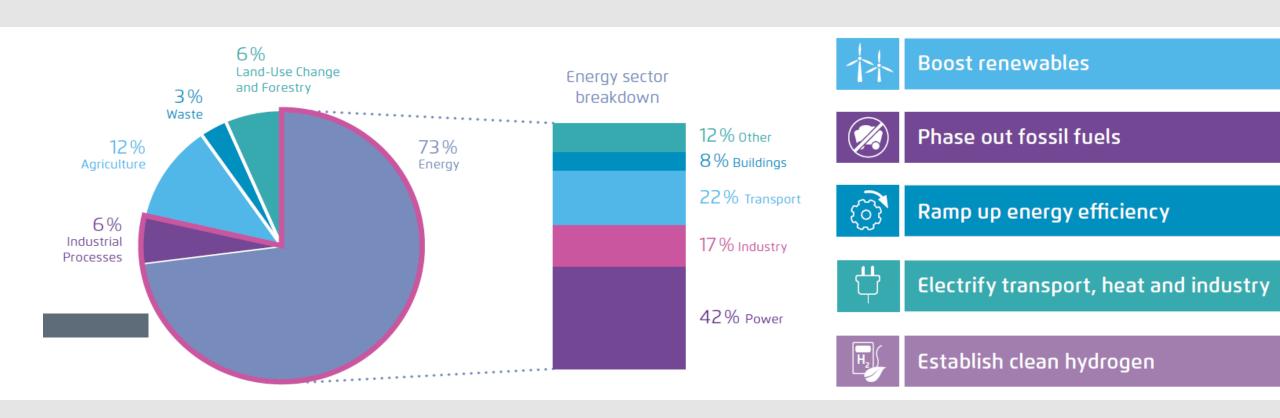
Case Study Germany – Sectoral Targets



Annual emissions (million tonnes of CO ₂ -equivalents)	2020	2021	2022	2023	2024	2025	2026	2027	2028	2029	2030
Energy sector	280		257								108
Industry sector	186	182	177	172	165	157	149	140	132	125	118
Buildings sector	118	113	108	102	97	92	87	82	77	72	67
Transport sector	150	145	139	134	128	123	117	112	105	96	85
Agricultural sector	70	68	67	66	65	63	62	61	59	57	56
Waste sector and others	9	9	8	8	7	7	6	6	5	5	

Source: IET based on German Climate Protection Law

5 main strategic pillars to bring emissions to netzero:

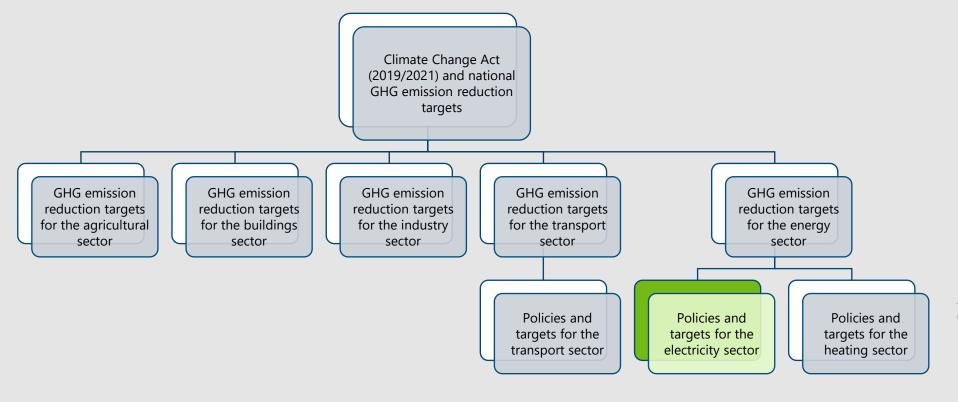


Source: Agora Energiewende

The Renewable Energy Source Act (EEG): Targets

Targets: Combining climate and energy policy







The Renewable Energy Act: Targets

New climate mitigation targets:

GHG Emission Reduction Targets	2020	2030	2040	2045	2050
Before 2021	-40 %	-55 %			Net Zero
New targets	-40 %	-65 %	-80 %	Net Zero	

Targets: Adjusting the objectives of the energy sector to the more ambitious climate targets

New targets for the renewable energy law (EEG) (electricity sector)

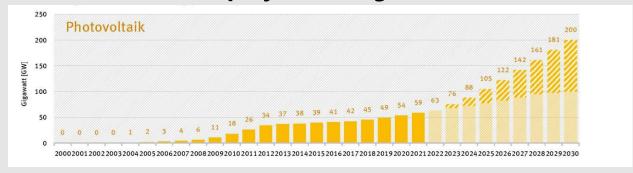


Share of renewable energies in final electricity consumption		2030	2035	2040	2050
Before 2021	At least 35 %	At least 65 %			Climate neutral (net Zero)
New targets	At least 35 %	At least 80 %	Climate neutral (net Zero)		

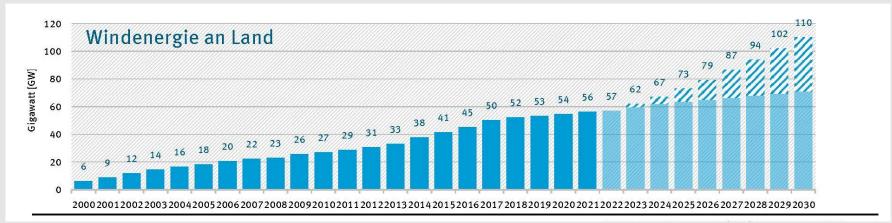
The Renewable Energy Act: Targets

Targets: Adjusting the objectives of the energy sector to the more ambitious climate targets


New PV deployment targets:



New onshore wind deployment targets



Case Study Germany – Monitoring



The Climate Action Law also stipulates the role of an independent expert council to evaluate the progress towards a net zero economy in Germany.



Five experts are selected for a five-year term by the government. The experts cover different academic fields that are relevant for climate policy, including economics, political science, social sciences and natural sciences.



The council presents emissions development reports, and an assessment of policy impacts every two years





Case Study Germany – Monitoring Energy

Transition

INDICATORS

- Share of renewable energy sources (RES) in gross final energy consumption
- Share of RES in gross electricity consumption
- Renewable electricity generation by technology
- Gross electricity generation by energy source
- Share of RES in heating and cooling consumption
- Share of RES in the transport sector
- EEG surcharge by technology
- Sum total of EEG surcharge plus electricity prices on the exchange



Evaluation field

Renewable Energy





The report presents information on the annual progress being made with regards to the achieving quantitative targets of the energy transition.



A points-based system is used to evaluate progress towards these quantitative targets



List of References and Further Reading

- Griscom, B. W., et al. (2017). "Natural climate solutions." Proceedings of the National Academy of Sciences 114(44): 11645-11650. https://www.pnas.org/doi/epdf/10.1073/pnas.1710465114
- EU Commission (2021), Carbon Border Adjustment Mechanism: Questions and Answers. https://ec.europa.eu/commission/presscorner/detail/en/qanda_21_3661
- Fankhauser, S., Smith, S.M., Allen, M. et al. (2022), The meaning of net zero and how to get it right. Nat. Clim. Chang. 12, 15–21 (2022).
- IPCC (2021), Summary for policymakers. In Climate Change 2021: The Physical Science Basis. Contribution of Working Group I to the Sixth Assessment Report of the Intergovernmental Panel on Climate Change. MassonDelmotte, V., Zhai, P., Pirani, A., Connors, S.L., Péan, C., Berger, S. et al. (eds.). Cambridge University Press. https://www.ipcc.ch/report/ar6/wg1/downloads/report/IPCC_AR6_WGI_SPM_final.pdf
- IRENA and ILO (2021), Renewable Energy and Jobs Annual Review 2021, International Renewable Energy Agency, International Labour Organization, Abu Dhabi, Geneva.
- World Bank. 2021. State and Trends of Carbon Pricing 2021. Washington, DC: World Bank. © World Bank. https://openknowledge.worldbank.org/handle/10986/35620 License: CC BY 3.0 IGO
- IEA (2020), Going carbon negative: What are the technology options? https://www.iea.org/commentaries/going-carbon-negative-what-are-the-technology-options
- BMU (2018), Schulze: "GreenTech ist Modernisierungstreiber unserer Wirtschaft", Press release BMU 072/18. https://www.bmuv.de/pressemitteilung/schulze-greentech-ist-modernisierungstreiber-unserer-wirtschaft/
- BMU (2021), GreenTech made in Germany 2021 Environmental Technology Atlas for Germany https://www.bmuv.de/fileadmin/Daten_BMU/Pools/Broschueren/greentech_atlas_2021_en_bf.pdf

List of References and Further Reading

- BKG, 2021, Bundes-Klimaschutzgesetzes URL: https://www.bmu.de/fileadmin/Daten_BMU/Download_PDF/Klimaschutz/ksg_aendg_2021_bf.pdf
- BMU (2007), The Integrated Energy and Climate Programme of the German Government. https://www.bmuv.de/fileadmin/bmu-import/files/english/pdf/application/pdf/hintergrund_meseberg_en.pdf
- BMUV, 2015: Wissenschaftliche Grundlagen zum Klimaschutzplan 2050, Bundesministerium für Umwelt, Naturschutz, nukleare Sicherheit und Verbraucherschutz, URL: https://www.bmuv.de/download/wissenschaftliche-grundlagen-zum-klimaschutzplan-2050
- BMUV, 2019: Fact Sheet Klimaschutzgesetz, Bundesministerium für Umwelt, Naturschutz, nukleare Sicherheit und Verbraucherschutz, URL: https://www.bmuv.de/fileadmin/Daten-BMU/Download-PDF/Klimaschutz/fact-sheet-klimaschutzgesetz-bf.pdf
- BMWI, 2019: Second Progress Report on the Energy Transition The Energy oft he Future Reporting year 2017, Deutsche Klimaschutzpolitik, Bundesministerium für Wirtschaft und Energie URL: https://www.bmwi.de/Redaktion/EN/Publikationen/Energie/second-progress-report-energy-transition.pdf?__blob=publicationFile&v=3
- BMWI, 2022: Monitoring der Energiewende, Bundesministerium für Wirtschaft und Energie, URL: https://www.bmwi.de/Redaktion/DE/Artikel/Energie/monitoring-prozess.html

Thanks for your attention

